

DH-14 and DHR-14 Series Contactors, Rated up to 25 Amps, 115/200 VAC, 400 Hz **See Part Number Listing on Last Page**

Product Facts

- 3PDT
- Hermetically sealed
- Auxiliary contacts available
- Meets many requirements of MIL-PRF-6106



Performance Data

Electrical Characteristics Contact Arrangement — 3PDT

Rated Operating Voltage — 115/200 VAC, 400 Hz

Resistive Rating — 25 Amps **Inductive Rating** — 20 Amps

Motor Rating — 15 Amps

General Characteristics

Temperature Range — -55°C to +71°C

Operating Cycles (Life) at Rated Resistive Load, Min. -

50,000 cycles Operating Cycles (Life)

Mechanical, **Min**. — 100,000 cycles

Dielectric Strength -

All Circuits to Ground — 1,500 Vrms Circuit to Circuit — 1,500 Vrms Coil to Ground and Aux. Contacts -1,000 Vrms

Insulation Resistance, Initial —

100 megohm min.

Altitude — 80,000 ft.

Weight, Max. — .41 to .50 lbs

Duty Cycle -

VAC 400 Hz — AC Continuous (Type A, See diagram below)

Vdc — Continuous or continuous with suppression (See diagram B & C below)

Operating Voltage, Nom. –

VAC 400 Hz - 115 VAC Vdc - 28 Vdc

Pickup Voltage @ 25°C, Max. —

VAC 400 Hz — 95 VAC Vdc — 18 Vdc

Dropout Voltage @ 25°C, Max. —

VAC 400 Hz — 25 VAC Vdc — 1.5 to 7 Vdc

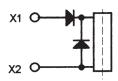
Coil Resistance ±20% @ 25°C —

VAC 400 Hz --- N/A

Vdc - 290 Ohms

Coil Characteristics

Coil Type



A — AC Continuous

+X1 O **OBSERVE POLARITY**

B — Continuous

+X1 C **OBSERVE** POLARITY

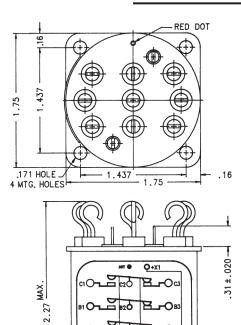
C — Continuous with Suppression

For factory-direct application assistance, phone 419-521-9500 or fax 419-526-2749.

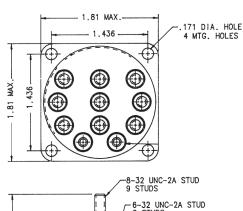
USA: +1 800 522 6752

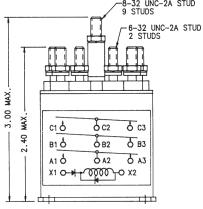


DH-14 and DHR-14 Series Contactors, Rated up to 25 Amps, 115/200 VAC, 400 Hz (Continued)

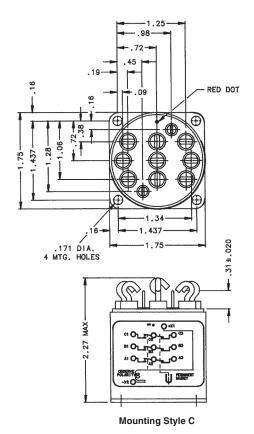


Mounting Style A





Mounting Style B



For factory-direct application assistance, phone 419-521-9500 or fax 419-526-2749.

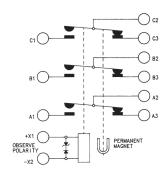
For additional support numbers

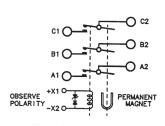
please visit www.te.com

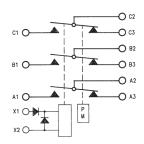


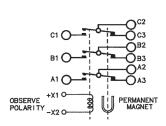
DH-14 and DHR-14 Series Contactors, Rated up to 25 Amps, 115/200 VAC, 400 Hz (Continued)

Circuit Configurations (Consult factory for other available circuit configurations)









Circuit Configuration 1

Circuit Configuration 2

Circuit Configuration 3

Circuit Configuration 4

HARTMAN Part Number	Construction Type	Mounting Style	Coil Type	Circuit Config.	TE Connectivity Part Number
DH-14B	Hermetically Sealed	С	В	4	1-1616522-4
DH-14B-3	Hermetically Sealed	А	С	1	1616037-1
DH-14CE	Hermetically Sealed	А	С	2	1616017-1
DHR-14B	Hermetically Sealed	Α	А	3	1-1616037-2
DHR-14BA	Hermetically Sealed	В	Α	3	1-1616037-3